
CROFTS ESTATE AGENTS PASSIONATE ABOUT PROPERTY CLEETHORPES 01472 200666

IMMINGHAM 01469 564294

LOUTH 01507 601550



Marsh Lane Farmhouse Marsh Lane South Cockerington LN11 7EQ

A rare opportunity to acquire this rural property in Lincolnshire, complete with an attractive four bedroomed farmhouse, three bedroomed cottage/annexe, office, workshop and barns/industrial units of circa 3,400 sq ft, set in approximately two acres, with no near neighbours, yet only 5 miles away to the historic and well serviced market town of Louth and 6 miles to the Lincolnshire coast, known for its sandy beaches and nature reserves.

£750,000

CLEETHORPES:62 St Peters Avenue, Cleethorpes, DN35 8HPIMMINGHAM:21 Kennedy Way, Immingham, DN40 2ABLOUTH:3 Market Place, Louth, LN11 9NR

Email: Cleethorpes: Email: Immingham : Email: Louth : info@croftsestateagents.co.uk immingham@croftsestateagents.co.uk louth@croftsestateagents.co.uk

www.croftsestateagents.co.uk







Well maintained throughout this unique opportunity would make an ideal family or extended family home, whilst being able operate your own business from the adjacent offices and commercial units, including a possible holiday rental income from the adjoining cottage.

Internally the farmhouse provides two formal reception rooms, a study, large kitchen and utility, with four good sized bedrooms and family bathroom.

The cottage whilst self contained is also connected from a shared reception entrance which makes a great entertaining space or games room. The cottage is large having two reception rooms, dining kitchen, three bedrooms, two bathrooms and has its own private courtyard garden.

Externally the grounds are mainly lawned and would make an ideal pony paddock. Two entrances give access to substantial parking and hardstanding areas.

A large single storey detached office/workshop block, which could be converted into further rental cottages, subject to consents. Two large portal framed barns/industrial units with good eaves would make excellent storage or workshops.



FARMHOUSE

A substantial brick and pantile detached farmhouse being well maintained having the benefit of oil fired central heating and uPVC double glazing.

Entrance Hall

Having a balustrade staircase to the first floor. Radiator. Front half glazed entrance door. Feature window to the rear elevation. Panelled doors to all internal doors. Laminate flooring.

Lounge

15' 4" x 14' 1" (4.67m x 4.28m)

A bright and airy main lounge having windows to front and side elevation, classical fireplace with cast iron fireplace with insert tiling, marble heath and open grate. Decorative wooden coving to ceiling and dado to rails with radiator. Laminate flooring. Door to study.

Study

15' 11" x 6' 0" (4.85m x 1.84m) Accessed off the Lounge, having window to the rear elevation, radiator and laminate flooring.

Dining Room

15' 4" x 13' 11" (4.68m x 4.23m) max A spacious dining room having windows to the front and side elevations, coving to ceiling and dado rail to walls. Wood burning stove on a raised stone hearth. Radiator. Laminate flooring.

Cleethorpes01472 200666Immingham01469 564294Louth01507 601550

www.facebook.com/croftsestateagents



Reception Hall

A large room which would make a great playroom/family having glazing and doors to both front and rear elevations, Tile floor. Radiator. Tongue and groove ceiling.

Kitchen

13' 11" x 13' 9" (4.25m x 4.18m) max

A large kitchen with the main feature being an Aga with clothes airier over, giving this a farmhouse kitchen style with tiled floor and an extensive range of fitted light oak wall and base units with contrasting work-surfaces and splash backs incorporating a 1.5 bowl sink with mixer tap and dishwasher. French doors lead to the patio terrace and two windows to the side. Beamed ceiling and spotlights.

Utility Room

8' 10" x 8' 9" (2.69m x 2.66m)

A great size, having fitted cupboards, Belfast sink unit with mixer tap and plumbing for automatic washing machine. Tiled floor. Window to the rear elevation. Stripped pine door to:-

Cloakroom

With tiled floor, wc, wash basin and wall mounted vanity cabinet. Boiler.

L Shaped Landing

Having windows to the side and rear elevations. Stripped wooden doors to all rooms. Radiator.

Bedroom 1

16' 5" x 12' 4" (5m x 3.75m, narrowing to 3.35m) A large master bedroom being bright and airy with triple windows to the front elevation, laminate flooring and two storage cupboards. Door to:-

Dressing Room

Having fitted wardrobes and storage cupboard with useful dressing table top, with window to the side elevation.

Bedroom 2

14' 1" x 9' 6" (4.3m x 2.89m) A good sized double bedroom with fitted wardrobe to one wall. Loft access point and window to the rear. Laminate flooring.

Bedroom 3

14' 1" x 9' 1" ($4.3m \times 2.77m$) A good sized bedroom with two windows to the front elevation. Radiator. Laminate flooring.

Bedroom 4

9' 10" x 9' 2" (2.99m x 2.8m)

A good sized bedroom with laminate flooring, radiator and window to the rear elevation.

Family Bathroom

A large bathroom with shower cubicle, low flush wc and vanity cabinet with wash basin. Chrome towel radiator. Mermaid boarding to walls. Window to side elevation.























THE COTTAGE

Linked via the Rececption Hall but can be accessed from its own private courtyard. A two storey brick and pantile roof cottage which would make an ideal self contained space for the extended family or an Airbnb/rental accommodation. Oil fired central heating and uPVC double glazing.

Dining Kitchen

17' 4" x 9' 9" (5.29m x 2.97m)

A good sized dining kitchen with dining table area and the kitchen area having a well fitted kitchen with wall and base units, contrasting work surfaces and splash back tiling, incorporating a hob with extractor fan over, double oven and a 1.5 bowl sink unit with mixer tap. Matching dresser style unit to dining area. Plumbing for washing machine. Tiled floor. Down lighters to ceiling. Window to the front elevation, a door leading to the Reception Hall in the main house and a door leading to the cottage Inner Hallway. Radiator.

Inner Hallway

Having window to the front elevation, large under stairs storage cupboard. Cottage style doors to all rooms. Staircase to first floor.

Lounge

18' 1" x 11' 6" (5.52m x 3.51m)

A lovely lounge with French doors leading out to its own private enclosed courtyard and patio terrace. Further window to the rear elevation. Laminate flooring. Downlighters to ceiling. Radiator. Rustic brick fireplace with open grate. Coving to ceiling.

Sitting Room

11' 5" x 11' 6" (3.49m x 3.5m)

A second reception room with a French door to the enclosed courtyard and window to the front elevation. Coving to ceiling. Radiator.

Bedroom 1

11' 0" x 10' 0" (3.36m x 3.06m) A double having windows to two elevations and radiator.

Shower Room

Shower cubicle, WC and pedestal wash hand basin with splash back tiling and mirror over. Wall mounted medicine cabinet. Radiator. Window to the rear elevation.

First Floor Landing

Having a useful storage cupboard and access to a large loft space

Bedroom 2

10' 2" x 10' 1" (3.11m x 3.07m) A twin room with window and radiator

Bedroom 3

11' 1" x 10' 1" (3.37m x 3.07m) A double with windows to the side elevation, radiator and fitted range of wardrobes to one wall.

Bathroom

With a three piece suite with panelled bath with shower attachment, wash basin and wc. Splashback tilling. Radiator. Velux roof window.

TENURE

Freehold.

SERVICES

Mains electricty is connected. The propety has is own private water feed and drainage. Oil powers the boilers within the property. Crofts have not tested the services.

COUNCIL TAX

Farmhouse is Band E. The Cottage is Band B. The Commercial units are separated rated, with a rate value of £3,950.







OPEN 7 DAYS A WEEK

Monday to Thursday Friday Saturday Sunday

9am to 5.30pm (Tuesday opening 9.30am) 9am to 6.00pm 9am to 3.00pm 11am to 2.00pm (Louth & Immingham closed)

OUTSIDE

The property has a long frontage to the road with a large driveway providing parking for several cars and provides access to both the office block, cottage and main house.

The property has circa 2 acres of ground which could create two paddocks, whilst still providing ample garden space. The property has large patio terraces to front, side and rear, all enjoying a very sunny aspect and open countryside views. Summer house.

A second gated entrance provides access to the further hard standing area, parking and provide access to the industrial units

COMMERCIAL


Industrial Units

Well presented these two units of 2687 sq ft/ 249.6 sq m having good eaves height, roller shutter and personal door access to the workshop/office block. The larger unit benefits from blow air heating.

Office and Workshop Block

This large office and workshop block of 755sq ft/70.4 sq m being again well presented and could be used as a gym and playroom, but could also be converted into additional self catering accommodation.





DISCLAMER - IMPORTANT NOTICE REGARDING SALES PARTICULARS Although we have taken great care to insure the accuracy of the information contained in these particulars, we specifically deny liability for any mistakes, omissions or errors and strongly advise that all proposed purchasers should satisfy themselves by inspection or otherwise, as to their correctness, prior to entering into any commitment to purchase. In particular any information provided in respect of theuror, council tax, rateable values etch has been given in good faith and whilst believed to be correct, may be subject to amendment. Any references to the condition, use or appearance of the property are made for guidance only, and no warranties are given or implied by this information. It is not Crofts policy to check the position with regards to any planning permission or building regulation matters and as such all interested parties are advised to make their own enquires, in order to ensure that any necessary consents have been obtained. All measurements are approximate and are for guidance only and cannot be relied upon. Measurements are taken from wall to wall unless otherwises otherwises otherwise that any necessary consents have been obtained. All measurements are approximate and are for guidance only and cannot be relied upon. Measurements are taken from wall to wall unless otherwises therwises durings or services including central heating systems and cannot therefore verify that they are in working order, or fif for their intended purpose. These details do not form any pant of any pontract.

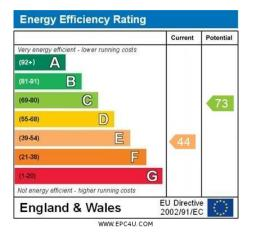




Farmhouse Fast Floor

First Floor

Total area: approx. 297.1 sq. metres (3198.3 sq. feet)



DISCLAIMER - IMPORTANT NOTICE REGARDING SALES PARTICULARS Although we have taken great care to insure the accuracy of the information contained in these particulars, we specifically deny liability for any mistakes, omissions or errors and strongly advise that all proposed purchasers should satisfy themselves by inspection or otherwise, as to their correctness, prior to entering into any commitment to purchase. In particular any information provided in respect of tenure, council tax, rateable values etc has been given in good faith and whilst believed to be correct, may be subject to amendment. Any references to the condition, use or appearance of the property are made for guidance only, and no warranties are given or implied by this information. It is not Cords policy to check the position with regards to any planning permission or building regulation makes their room eadvised to make their own enquires, in order to ensure that any necessary consents have been obtained. All measurements are approximate and are for guidance only and cannot be relied upon. Measurements are taken from wall to wall on the for identification purpose only, and are not for any other use but guidance & illustration. Crofts have not tested any apparatus, equipment, fixtures, fittings central heating systems and cannot therefore verify that they are in working order, or fit for their intended purpose. These details do not form any part of any contract, and unless specifically stated otherwise, furnishings and contents are not included within this sale.